CS100B: Prelim 3 Solutions November 16, 1999 7:30 PM – 9:00 PM

		(Print	your name	e)		
Statement of integrity: I d	id not b	·	-	,	ntegrity	on this exam:
		(Si	ignature)			
		(Stu	ident ID)			
Sections	10	11	12	13	14	15
(circle one)	Mon	Mon	Mon	Tue	Tue	Tue
	1:25	2:30	3:35	10:10	2:30	3:35

Instructions:

- CIRCLE YOUR SECTION! Otherwise, your test goes to Carpenter.
- Answer all questions by yourself! Respect academic integrity.
- This test is closed book no calculators, reference sheets, or any other material allowed.
- Initial or sign each page.
- Show all work and comment code fragments to receive partial credit
- Use the back of each page if you need more space.
- Remember to breathe! Relax, it's only a test.

Points:

1.	(15 points)
2.	(25 points)
3.	(35 points)
4.	(25 points)
Subtotal:	/100 points
5.	(2 possible bonus points)
Total:	

Problem 1 (15 points) Trace the output.

Fill in the output for the following code (5 points each). Note that some portions are provided for you. Show your work by drawing pictures and/or describing your steps for partial credit.

```
public class problem1 {
   public static void main(String args[]) {
      Data0 d0 = new Data0(0);
      Data1 d1 = new Data1(1,2);
      d0.D0 = new Data0(3);
      d1.D0 = new Data1(4,5);
      d1.D0.D0 = new Data0(6);
      System.out.println("1: " + d0.get_val() );
      System.out.println("2: " + d1.get_val() );
      System.out.println("3: " + d1.D0.get_val() );
   } // method main
} // class problem2
class Data0 {
   private int m;
  public Data0 D0;
  Data0(int input) {
     m = input;
   protected int get_val() {
      return m+D0.m;
} // class Data0
class Data1 extends Data0 {
  private int n;
  Data1(int x, int y) {
      super(x);
      n = y;
   protected int get_val() {
      return n+super.get_val();
} // class Data1
```

Output:

- 1: 3
- 2: 7
- 3: 15

Initial or Name:_	
-------------------	--

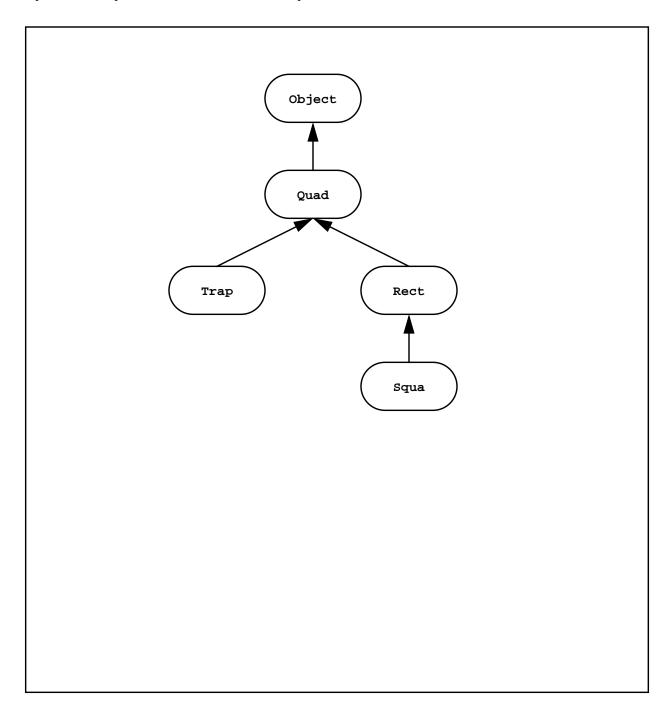
Problem 2 25 points: Software development and programming. Both parts (a) and (b) are mandatory.

2a) (3 points)

Suppose you need to develop a program that computes perimeter for different kinds of quadrilaterals using objects. From your study of geometry you know the following relationships:

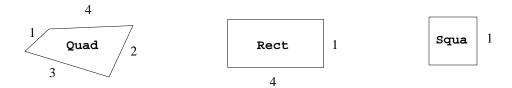
- A trapezoid is a quadrilateral.
- A rectangle is a quadrilateral.
- A square is a rectangle.

Draw a diagram that represents this hierarchy of quadrilaterals. Use the names Quad, Trap, Rect, and Squa to represent the shape names. Also, show how the shapes inherit from the Object class.



2b) (22 points: 22 correctness & style. Use documentation for partial credit.)

You need to develop software that computes the perimeter for each of the three quadrilaterals shown below:



Quadrilaterals with Dimensions (not drawn to scale)

For full credit, your program should:

- Use all given variable, method, and class names.
- Use an object oriented approach.
- Use encapsulation.

// class problem2

• Use inheritance for the classes Quad, Rect, and Squa.

Fill in missing code inside the boxes and blank lines.

```
public class problem2 {
   public static void main(String args[]) {
      // Instantiate objects from Quad, Rect, and Squa classes:
      11
            Constructor for Quad must take all four dimensions as parameters.
      //
            Constructor for Rect must take width and height as parameters.
      11
            Constructor for Squa must take the length of one side as a
      11
            parameter.
      Quad A = \text{new Quad}(1,2,3,4);
      Rect B = new Rect(1,4);
      Squa C = new Squa(1);
      // Output the shapes' perimeters:
      A.print();
      B.print();
      C.print();
   } // method main
```

```
// Quadrilaterals
class Quad {
   // Declare instance variables that store the 4 dimensions of the
   // quadrilateral. Call the dimensions s1, s2, s3, and s4.
   private double s1;
   private double s2;
  private double s3;
   private double s4;
   // Use the constructor to assign the variables s1, s2, s3, and s4.
  public Quad(double s1, double s2, double s3, double s4) {
      this.s1 = s1;
      this.s2 = s2;
      this.s3 = s3;
      this.s4 = s4;
   } // constructor Quad
   // Utility Method called perim: computes perimeter.
   private double perim() {
     return s1+s2+s3+s4;
   } // method perim
   // Service method called print:
   // obtains perimeter from perim and prints value.
   public void print() {
      System.out.println("Perim: "+perim());
   } // method print
```

} // class Quad

Initial or Name:

```
// Rectangles
// Class Rect for rectangles: must inherit from superclass Quad
```

```
class Rect extends Quad {
   public Rect(double base, double height) {
      super(base, height, base, height);
   } // constructor Rect
} // class Rect
```

```
// Squares
// Class Squa for squares: must inherit from superclass Rect
```

```
class Squa extends Rect {
   public Squa(double side) {
      super(side,side);
   } // constructor Squa
} // class Squa
```

Initial or Name:	

Problem 3 35 points: Programming (35 points correctness & style. 2 points for documentation). Both parts (a) and (b) are mandatory.

Please read this page before proceeding!

The following questions (a) and (b) help you program code that has the following structure:

```
public class problem3 {
   public static void main(String args[]) {
        // body of main
   } // method main
   public static int[] char_counts(String S) {
        // body of char_counts
   } // method char_counts
} // class problem3
```

You need to complete the code for the bodies of methods **char_counts** and **main**. If you get stuck on **char_counts**, you may assume **char_counts** has been correctly programmed so can you finish code for **main**.

Hint: When completed, the code must generate the following output:

abc

===

131

110

220

112

310

102

032

400

3a) (15 points: 14 for correctness & style, 1 for documentation)

Fill in the code for method char_counts, started below. You may assume that method main calls char_counts from within the body of main. The method must count how many times each character a, b, and c appears in String. If the method detects an illegal character, the method must exit the program with an error message, Wrong input!, printed to the user. Method char_counts returns a 1-D array of integers. This array stores the number of times a, b, and c appear in string S as the first, second, and third elements of the returned array, respectively. Hint: You might wish to use the methods charAt(index i) and length() from the StringBuffer class somewhere in char_counts.

public static int[] char_counts(String S) {

```
// count # of times a, b, and c appear in string S
int ac = 0; // count # of a
int bc = 0; // count # of b
int cc = 0; // count # of c
for(int i=0; i<=S.length()-1; i++) {
   if(S.charAt(i) == 'a')
         ++ac;
      else if(S.charAt(i) == 'b')
         ++bc;
      else if(S.charAt(i) == 'c')
         ++cc;
      else {
         System.err.println("Wrong input!");
         System.exit(0);
      }
}
   int counts[] = {ac,bc,cc};
   return counts;
```

^{} //} method char_counts

3b) (20 points: 19 for correctness & style, 1 for documentation)

Fill in the code for method main, started below. The initializer list, referenced by A, stores arrays of strings. The following code should call char_counts to find the character count inside each string element of the initializer list. You must use a 3-D array of integers called key to store the returned 1-D array from char_counts. Instantiate sizes for key only as large as necessary in each dimension. Method main must also output each array returned by char_counts, as shown on page 7. You must include blank lines as depicted in the output displayed on page 7.

```
// key stores counts for each character in each string
int[][][] key = new int[4][3][3];

for(int i=0; i<=A.length-1; i++) {
    for(int j=0; j<=A[i].length-1; j++) {
        // get character counts for current string
        key[i][j] = char_counts(A[i][j]);

    for(int k=0; k <= key[i][j].length-1; k++)

        System.out.print(key[i][j][k]);

    System.out.println();
    }

    // Insert blank line between rows of A
    System.out.println();
}</pre>
```

^{} //} method main

Initial or Name:	

Problem 4 (25 points) Programming Dr. Schwartz's dissertation again! Both parts (a) and (b) are mandatory.

Recall that addition between two intervals, $\mathbf{a} = [\underline{a}, \overline{a}]$ and $\mathbf{b} = [\underline{b}, \overline{b}]$, produces $\mathbf{a} + \mathbf{b} = [\underline{a} + \underline{b}, \overline{a} + \overline{b}]$. You must create a program that adds *arrays* of intervals. Each element of each array is a reference to an **Interval** object. Let two 1-D *arrays* of **Intervals**, \mathbf{A} and \mathbf{B} , contain the following references:

- Array A has the elements $A_0 = [0, 1]$ and $A_1 = [1, 2]$.
- Array \mathbf{B} has the elements $\mathbf{B}_0 = [-1, 1]$ and $\mathbf{B}_1 = [3, 4]$.

Your program must compute C = A + B, where "+" implies interval addition between corresponding elements from each array. Thus, $C_i = A_i + B_i$.

This problem requires you to compute the sum of interval arrays A and B, shown above. You need to complete the code in parts (a) and (b). This code has the following structure:

```
class Interval {
    // body of Interval
} // class Interval

public class problem4 {
    public static void main(String args[]) {
        // body of main
    } // method main
} // class problem4
```

Complete the code in parts (a) and (b). Hint: Determine the output the program must generate.

Initial or Name:

4a) (5 points, all correctness & style. Use documentation for partial credit.)

Finish the code for the following **Interval** class. Provide a constructor to assign **min** and **max** values. Provide a method to perform interval addition. This method must return an **Interval** Use as few programming statements as possible. You can neglect encapsulation.

```
class Interval {
    double min; // minimum value
    double max; // maximum value

// Constructor:

Interval(double min,double max) {
        // check for correctly entered intervals
        if(min > max) {
            System.err.println("Interval is backwards!");
            System.exit(0);
        }

        // assign instance variables
        this.min = min;
        this.max = max;
    }
}
```

// Addition method:

```
public Interval addint(Interval B) {
    // Add Interval A to Interval B
    return new Interval(min+B.min, max+B.max);
} // method addint
```

} // class Interval

Initial or Name:

4b) (20 points, all correctness & style. Use documentation for partial credit.)

Finish the code for the following **main** method. You can assume part (a) works correctly, even if you did not finish it. Use 1-D arrays of **Intervals**, referenced by **A** and **B**. Method **main** must compute the sum of the arrays referenced by **A** and **B** and store the result in an another 1-D array, referenced by **C**. Your code must also output each sum of elements in interval notation, e.g., [0.0,2.0].

```
public class problem4 {
   public static void main(String args[]) {
```

```
Interval A[] = new Interval[2];
A[0] = new Interval(0,1);
A[1] = new Interval(1,2);

Interval B[] = new Interval[2];
B[0] = new Interval(-1,1);
B[1] = new Interval(3,4);

Interval C[] = new Interval[2];

for(int i=0;i<=1;i++) {
    C[i]=A[i].addint(B[i]);
    System.out.println("["+C[i].min+","+C[i].max+"]");
}
}</pre>
```

} // class Interval

Problem 5 2 points: Bonus problems (optional). Before working on these, be sure to proofread the <u>entire</u> test! (If you answer 8-9 questions correctly: 2 points; 5–8 correctly: 1 point; 0–4 correctly: 0 points. Regrade requests very unlikely to be accepted.)

5a) What does "OOP" stand for (in the context of Java programming)?

object oriented programming

5b) Generally, should your code attempt to catch an *error*? (yes or no)

no!

5c) Which of the following identifiers is *not* a reserved word in Java?

package, implement, extends, interface

implements

5d) What is the Hamming Distance between the DNA sequences AAA and CCC?

3

5e) Name the four nucleotides that make up DNA. You must give the full names.

adenine, cytosine, guanine, thymine

5f) What is a genome?

all the DNA in an organism

5g) What does an amplifier do?

produces an output signal from an input signal changes signal by lowering or raising

5h) What does a sheet pile do?

shores up soil

5i) Who conceived and wrote the majority of Homework 4 for CS100B, Fall 1999?

Debra Goldberg Debra Goldberg

CS100B: Prelim 3 Solutions November 16, 1999 7:30 PM – 9:00 PM

		(Print	your name	e)		
Statement of integrity: I d	id not b	·	-	,	ntegrity	on this exam:
		(Si	ignature)			
		(Stu	ident ID)			
Sections	10	11	12	13	14	15
(circle one)	Mon	Mon	Mon	Tue	Tue	Tue
	1:25	2:30	3:35	10:10	2:30	3:35

Instructions:

- CIRCLE YOUR SECTION! Otherwise, your test goes to Carpenter.
- Answer all questions by yourself! Respect academic integrity.
- This test is closed book no calculators, reference sheets, or any other material allowed.
- Initial or sign each page.
- Show all work and comment code fragments to receive partial credit
- Use the back of each page if you need more space.
- Remember to breathe! Relax, it's only a test.

Points:

1.	(15 points)
2.	(25 points)
3.	(35 points)
4.	(25 points)
Subtotal:	/100 points
5.	(2 possible bonus points)
Total:	

Problem 1 (15 points) Trace the output.

Fill in the output for the following code (5 points each). Note that some portions are provided for you. Show your work by drawing pictures and/or describing your steps for partial credit.

```
public class problem1 {
   public static void main(String args[]) {
      Data0 d0 = new Data0(0);
      Data1 d1 = new Data1(1,2);
      d0.D0 = new Data0(3);
      d1.D0 = new Data1(4,5);
      d1.D0.D0 = new Data0(6);
      System.out.println("1: " + d0.get_val() );
      System.out.println("2: " + d1.get_val() );
      System.out.println("3: " + d1.D0.get_val() );
   } // method main
} // class problem2
class Data0 {
   private int m;
  public Data0 D0;
  Data0(int input) {
     m = input;
   protected int get_val() {
      return m+D0.m;
} // class Data0
class Data1 extends Data0 {
  private int n;
  Data1(int x, int y) {
      super(x);
      n = y;
   protected int get_val() {
      return n+super.get_val();
} // class Data1
```

Output:

- 1: 3
- 2: 7
- 3: 15

Initial or Name:_	
-------------------	--


Problem 2 25 points: Software development and programming. Both parts (a) and (b) are mandatory.

2a) (3 points)

Suppose you need to develop a program that computes perimeter for different kinds of quadrilaterals using objects. From your study of geometry you know the following relationships:


- A trapezoid is a quadrilateral.
- A rectangle is a quadrilateral.
- A square is a rectangle.

Draw a diagram that represents this hierarchy of quadrilaterals. Use the names Quad, Trap, Rect, and Squa to represent the shape names. Also, show how the shapes inherit from the Object class.



2b) (22 points: 22 correctness & style. Use documentation for partial credit.)

You need to develop software that computes the perimeter for each of the three quadrilaterals shown below:



Quadrilaterals with Dimensions (not drawn to scale)

For full credit, your program should:

- Use all given variable, method, and class names.
- Use an object oriented approach.
- Use encapsulation.

// class problem2

• Use inheritance for the classes Quad, Rect, and Squa.

Fill in missing code inside the boxes and blank lines.

```
public class problem2 {
   public static void main(String args[]) {
      // Instantiate objects from Quad, Rect, and Squa classes:
      11
            Constructor for Quad must take all four dimensions as parameters.
      //
            Constructor for Rect must take width and height as parameters.
      11
            Constructor for Squa must take the length of one side as a
      11
            parameter.
      Quad A = \text{new Quad}(1,2,3,4);
      Rect B = new Rect(1,4);
      Squa C = new Squa(1);
      // Output the shapes' perimeters:
      A.print();
      B.print();
      C.print();
   } // method main
```

```
// Quadrilaterals
class Quad {
   // Declare instance variables that store the 4 dimensions of the
   // quadrilateral. Call the dimensions s1, s2, s3, and s4.
   private double s1;
   private double s2;
  private double s3;
   private double s4;
   // Use the constructor to assign the variables s1, s2, s3, and s4.
  public Quad(double s1, double s2, double s3, double s4) {
      this.s1 = s1;
      this.s2 = s2;
      this.s3 = s3;
      this.s4 = s4;
   } // constructor Quad
   // Utility Method called perim: computes perimeter.
   private double perim() {
     return s1+s2+s3+s4;
   } // method perim
   // Service method called print:
   // obtains perimeter from perim and prints value.
   public void print() {
      System.out.println("Perim: "+perim());
   } // method print
```

} // class Quad

Initial or Name:

```
// Rectangles
// Class Rect for rectangles: must inherit from superclass Quad
```

```
class Rect extends Quad {
   public Rect(double base, double height) {
      super(base, height, base, height);
   } // constructor Rect
} // class Rect
```

```
// Squares
// Class Squa for squares: must inherit from superclass Rect
```

```
class Squa extends Rect {
   public Squa(double side) {
      super(side,side);
   } // constructor Squa
} // class Squa
```

Initial or Name:	

Problem 3 35 points: Programming (35 points correctness & style. 2 points for documentation). Both parts (a) and (b) are mandatory.

Please read this page before proceeding!

The following questions (a) and (b) help you program code that has the following structure:

```
public class problem3 {
   public static void main(String args[]) {
        // body of main
   } // method main
   public static int[] char_counts(String S) {
        // body of char_counts
   } // method char_counts
} // class problem3
```

You need to complete the code for the bodies of methods **char_counts** and **main**. If you get stuck on **char_counts**, you may assume **char_counts** has been correctly programmed so can you finish code for **main**.

Hint: When completed, the code must generate the following output:

abc

===

131

110

220

112

310

102

032

400

3a) (15 points: 14 for correctness & style, 1 for documentation)

Fill in the code for method char_counts, started below. You may assume that method main calls char_counts from within the body of main. The method must count how many times each character a, b, and c appears in String. If the method detects an illegal character, the method must exit the program with an error message, Wrong input!, printed to the user. Method char_counts returns a 1-D array of integers. This array stores the number of times a, b, and c appear in string S as the first, second, and third elements of the returned array, respectively. Hint: You might wish to use the methods charAt(index i) and length() from the StringBuffer class somewhere in char_counts.

public static int[] char_counts(String S) {

```
// count # of times a, b, and c appear in string S
int ac = 0; // count # of a
int bc = 0; // count # of b
int cc = 0; // count # of c
for(int i=0; i<=S.length()-1; i++) {
   if(S.charAt(i) == 'a')
         ++ac;
      else if(S.charAt(i) == 'b')
         ++bc;
      else if(S.charAt(i) == 'c')
         ++cc;
      else {
         System.err.println("Wrong input!");
         System.exit(0);
      }
}
   int counts[] = {ac,bc,cc};
   return counts;
```

^{} //} method char_counts

3b) (20 points: 19 for correctness & style, 1 for documentation)

Fill in the code for method main, started below. The initializer list, referenced by A, stores arrays of strings. The following code should call char_counts to find the character count inside each string element of the initializer list. You must use a 3-D array of integers called key to store the returned 1-D array from char_counts. Instantiate sizes for key only as large as necessary in each dimension. Method main must also output each array returned by char_counts, as shown on page 7. You must include blank lines as depicted in the output displayed on page 7.

```
// key stores counts for each character in each string
int[][][] key = new int[4][3][3];

for(int i=0; i<=A.length-1; i++) {
    for(int j=0; j<=A[i].length-1; j++) {
        // get character counts for current string
        key[i][j] = char_counts(A[i][j]);

    for(int k=0; k <= key[i][j].length-1; k++)

        System.out.print(key[i][j][k]);

    System.out.println();
    }

    // Insert blank line between rows of A
    System.out.println();
}</pre>
```

^{} //} method main

Initial or Name:	

Problem 4 (25 points) Programming Dr. Schwartz's dissertation again! Both parts (a) and (b) are mandatory.

Recall that addition between two intervals, $\mathbf{a} = [\underline{a}, \overline{a}]$ and $\mathbf{b} = [\underline{b}, \overline{b}]$, produces $\mathbf{a} + \mathbf{b} = [\underline{a} + \underline{b}, \overline{a} + \overline{b}]$. You must create a program that adds *arrays* of intervals. Each element of each array is a reference to an **Interval** object. Let two 1-D *arrays* of **Intervals**, \mathbf{A} and \mathbf{B} , contain the following references:

- Array A has the elements $A_0 = [0, 1]$ and $A_1 = [1, 2]$.
- Array \mathbf{B} has the elements $\mathbf{B}_0 = [-1, 1]$ and $\mathbf{B}_1 = [3, 4]$.

Your program must compute C = A + B, where "+" implies interval addition between corresponding elements from each array. Thus, $C_i = A_i + B_i$.

This problem requires you to compute the sum of interval arrays A and B, shown above. You need to complete the code in parts (a) and (b). This code has the following structure:

```
class Interval {
    // body of Interval
} // class Interval

public class problem4 {
    public static void main(String args[]) {
        // body of main
    } // method main
} // class problem4
```

Complete the code in parts (a) and (b). Hint: Determine the output the program must generate.

Initial or Name:

4a) (5 points, all correctness & style. Use documentation for partial credit.)

Finish the code for the following **Interval** class. Provide a constructor to assign **min** and **max** values. Provide a method to perform interval addition. This method must return an **Interval** Use as few programming statements as possible. You can neglect encapsulation.

```
class Interval {
    double min; // minimum value
    double max; // maximum value

// Constructor:

Interval(double min,double max) {
        // check for correctly entered intervals
        if(min > max) {
            System.err.println("Interval is backwards!");
            System.exit(0);
        }

        // assign instance variables
        this.min = min;
        this.max = max;
    }
}
```

// Addition method:

```
public Interval addint(Interval B) {
    // Add Interval A to Interval B
    return new Interval(min+B.min, max+B.max);
} // method addint
```

} // class Interval

Initial or Name:

4b) (20 points, all correctness & style. Use documentation for partial credit.)

Finish the code for the following **main** method. You can assume part (a) works correctly, even if you did not finish it. Use 1-D arrays of **Intervals**, referenced by **A** and **B**. Method **main** must compute the sum of the arrays referenced by **A** and **B** and store the result in an another 1-D array, referenced by **C**. Your code must also output each sum of elements in interval notation, e.g., [0.0,2.0].

```
public class problem4 {
   public static void main(String args[]) {
```

```
Interval A[] = new Interval[2];
A[0] = new Interval(0,1);
A[1] = new Interval(1,2);

Interval B[] = new Interval[2];
B[0] = new Interval(-1,1);
B[1] = new Interval(3,4);

Interval C[] = new Interval[2];

for(int i=0;i<=1;i++) {
    C[i]=A[i].addint(B[i]);
    System.out.println("["+C[i].min+","+C[i].max+"]");
}
}</pre>
```

} // class Interval

Problem 5 2 points: Bonus problems (optional). Before working on these, be sure to proofread the <u>entire</u> test! (If you answer 8-9 questions correctly: 2 points; 5–8 correctly: 1 point; 0–4 correctly: 0 points. Regrade requests very unlikely to be accepted.)

5a) What does "OOP" stand for (in the context of Java programming)?

object oriented programming

5b) Generally, should your code attempt to catch an *error*? (yes or no)

no!

5c) Which of the following identifiers is *not* a reserved word in Java?

package, implement, extends, interface

implements

5d) What is the Hamming Distance between the DNA sequences AAA and CCC?

3

5e) Name the four nucleotides that make up DNA. You must give the full names.

adenine, cytosine, guanine, thymine

5f) What is a genome?

all the DNA in an organism

5g) What does an amplifier do?

produces an output signal from an input signal changes signal by lowering or raising

5h) What does a sheet pile do?

shores up soil

5i) Who conceived and wrote the majority of Homework 4 for CS100B, Fall 1999?

Debra Goldberg Debra Goldberg

CS100B: Prelim 3 Solutions November 16, 1999 7:30 PM – 9:00 PM

		(Print	your name	e)			
Statement of integrity: I did not break the rules of academic integrity on this exam:							
(Signature)							
(Student ID)							
Sections	10	11	12	13	14	15	
(circle one)	Mon	Mon	Mon	Tue	Tue	Tue	
	1:25	2:30	3:35	10:10	2:30	3:35	

Instructions:

- CIRCLE YOUR SECTION! Otherwise, your test goes to Carpenter.
- Answer all questions by yourself! Respect academic integrity.
- This test is closed book no calculators, reference sheets, or any other material allowed.
- Initial or sign each page.
- Show all work and comment code fragments to receive partial credit
- Use the back of each page if you need more space.
- Remember to breathe! Relax, it's only a test.

Points:

1.	(15 points)
2.	(25 points)
3.	(35 points)
4.	(25 points)
Subtotal:	/100 points
5.	(2 possible bonus points)
Total:	

Problem 1 (15 points) Trace the output.

Fill in the output for the following code (5 points each). Note that some portions are provided for you. Show your work by drawing pictures and/or describing your steps for partial credit.

```
public class problem1 {
   public static void main(String args[]) {
      Data0 d0 = new Data0(0);
      Data1 d1 = new Data1(1,2);
      d0.D0 = new Data0(3);
      d1.D0 = new Data1(4,5);
      d1.D0.D0 = new Data0(6);
      System.out.println("1: " + d0.get_val() );
      System.out.println("2: " + d1.get_val() );
      System.out.println("3: " + d1.D0.get_val() );
   } // method main
} // class problem2
class Data0 {
   private int m;
  public Data0 D0;
  Data0(int input) {
     m = input;
   protected int get_val() {
      return m+D0.m;
} // class Data0
class Data1 extends Data0 {
  private int n;
  Data1(int x, int y) {
      super(x);
      n = y;
   protected int get_val() {
      return n+super.get_val();
} // class Data1
```

Output:

- 1: 3
- 2: 7
- 3: 15

Initial or Name:_	
-------------------	--


Problem 2 25 points: Software development and programming. Both parts (a) and (b) are mandatory.

2a) (3 points)

Suppose you need to develop a program that computes perimeter for different kinds of quadrilaterals using objects. From your study of geometry you know the following relationships:


- A trapezoid is a quadrilateral.
- A rectangle is a quadrilateral.
- A square is a rectangle.

Draw a diagram that represents this hierarchy of quadrilaterals. Use the names Quad, Trap, Rect, and Squa to represent the shape names. Also, show how the shapes inherit from the Object class.



2b) (22 points: 22 correctness & style. Use documentation for partial credit.)

You need to develop software that computes the perimeter for each of the three quadrilaterals shown below:



Quadrilaterals with Dimensions (not drawn to scale)

For full credit, your program should:

- Use all given variable, method, and class names.
- Use an object oriented approach.
- Use encapsulation.

// class problem2

• Use inheritance for the classes Quad, Rect, and Squa.

Fill in missing code inside the boxes and blank lines.

```
public class problem2 {
   public static void main(String args[]) {
      // Instantiate objects from Quad, Rect, and Squa classes:
      11
            Constructor for Quad must take all four dimensions as parameters.
      //
            Constructor for Rect must take width and height as parameters.
      11
            Constructor for Squa must take the length of one side as a
      11
            parameter.
      Quad A = \text{new Quad}(1,2,3,4);
      Rect B = new Rect(1,4);
      Squa C = new Squa(1);
      // Output the shapes' perimeters:
      A.print();
      B.print();
      C.print();
   } // method main
```

```
// Quadrilaterals
class Quad {
   // Declare instance variables that store the 4 dimensions of the
   // quadrilateral. Call the dimensions s1, s2, s3, and s4.
   private double s1;
   private double s2;
  private double s3;
   private double s4;
   // Use the constructor to assign the variables s1, s2, s3, and s4.
  public Quad(double s1, double s2, double s3, double s4) {
      this.s1 = s1;
      this.s2 = s2;
      this.s3 = s3;
      this.s4 = s4;
   } // constructor Quad
   // Utility Method called perim: computes perimeter.
   private double perim() {
     return s1+s2+s3+s4;
   } // method perim
   // Service method called print:
   // obtains perimeter from perim and prints value.
   public void print() {
      System.out.println("Perim: "+perim());
   } // method print
```

} // class Quad

Initial or Name:

```
// Rectangles
// Class Rect for rectangles: must inherit from superclass Quad
```

```
class Rect extends Quad {
   public Rect(double base, double height) {
      super(base, height, base, height);
   } // constructor Rect
} // class Rect
```

```
// Squares
// Class Squa for squares: must inherit from superclass Rect
```

```
class Squa extends Rect {
   public Squa(double side) {
      super(side,side);
   } // constructor Squa
} // class Squa
```

Initial or Name:	

Problem 3 35 points: Programming (35 points correctness & style. 2 points for documentation). Both parts (a) and (b) are mandatory.

Please read this page before proceeding!

The following questions (a) and (b) help you program code that has the following structure:

```
public class problem3 {
   public static void main(String args[]) {
        // body of main
   } // method main
   public static int[] char_counts(String S) {
        // body of char_counts
   } // method char_counts
} // class problem3
```

You need to complete the code for the bodies of methods **char_counts** and **main**. If you get stuck on **char_counts**, you may assume **char_counts** has been correctly programmed so can you finish code for **main**.

Hint: When completed, the code must generate the following output:

abc

===

131

110

220

112

310

102

032

400

3a) (15 points: 14 for correctness & style, 1 for documentation)

Fill in the code for method char_counts, started below. You may assume that method main calls char_counts from within the body of main. The method must count how many times each character a, b, and c appears in String. If the method detects an illegal character, the method must exit the program with an error message, Wrong input!, printed to the user. Method char_counts returns a 1-D array of integers. This array stores the number of times a, b, and c appear in string S as the first, second, and third elements of the returned array, respectively. Hint: You might wish to use the methods charAt(index i) and length() from the StringBuffer class somewhere in char_counts.

public static int[] char_counts(String S) {

```
// count # of times a, b, and c appear in string S
int ac = 0; // count # of a
int bc = 0; // count # of b
int cc = 0; // count # of c
for(int i=0; i<=S.length()-1; i++) {
   if(S.charAt(i) == 'a')
         ++ac;
      else if(S.charAt(i) == 'b')
         ++bc;
      else if(S.charAt(i) == 'c')
         ++cc;
      else {
         System.err.println("Wrong input!");
         System.exit(0);
      }
}
   int counts[] = {ac,bc,cc};
   return counts;
```

^{} //} method char_counts

3b) (20 points: 19 for correctness & style, 1 for documentation)

Fill in the code for method main, started below. The initializer list, referenced by A, stores arrays of strings. The following code should call char_counts to find the character count inside each string element of the initializer list. You must use a 3-D array of integers called key to store the returned 1-D array from char_counts. Instantiate sizes for key only as large as necessary in each dimension. Method main must also output each array returned by char_counts, as shown on page 7. You must include blank lines as depicted in the output displayed on page 7.

```
// key stores counts for each character in each string
int[][][] key = new int[4][3][3];

for(int i=0; i<=A.length-1; i++) {
    for(int j=0; j<=A[i].length-1; j++) {
        // get character counts for current string
        key[i][j] = char_counts(A[i][j]);

    for(int k=0; k <= key[i][j].length-1; k++)

        System.out.print(key[i][j][k]);

    System.out.println();
    }

    // Insert blank line between rows of A
    System.out.println();
}</pre>
```

^{} //} method main

Problem 4 (25 points) Programming Dr. Schwartz's dissertation again! Both parts (a) and (b) are mandatory.

Recall that addition between two intervals, $\mathbf{a} = [\underline{a}, \overline{a}]$ and $\mathbf{b} = [\underline{b}, \overline{b}]$, produces $\mathbf{a} + \mathbf{b} = [\underline{a} + \underline{b}, \overline{a} + \overline{b}]$. You must create a program that adds *arrays* of intervals. Each element of each array is a reference to an **Interval** object. Let two 1-D *arrays* of **Intervals**, \mathbf{A} and \mathbf{B} , contain the following references:

- Array A has the elements $A_0 = [0, 1]$ and $A_1 = [1, 2]$.
- Array \mathbf{B} has the elements $\mathbf{B}_0 = [-1, 1]$ and $\mathbf{B}_1 = [3, 4]$.

Your program must compute C = A + B, where "+" implies interval addition between corresponding elements from each array. Thus, $C_i = A_i + B_i$.

This problem requires you to compute the sum of interval arrays A and B, shown above. You need to complete the code in parts (a) and (b). This code has the following structure:

```
class Interval {
    // body of Interval
} // class Interval

public class problem4 {
    public static void main(String args[]) {
        // body of main
    } // method main
} // class problem4
```

Complete the code in parts (a) and (b). Hint: Determine the output the program must generate.

4a) (5 points, all correctness & style. Use documentation for partial credit.)

Finish the code for the following **Interval** class. Provide a constructor to assign **min** and **max** values. Provide a method to perform interval addition. This method must return an **Interval** Use as few programming statements as possible. You can neglect encapsulation.

```
class Interval {
    double min; // minimum value
    double max; // maximum value

// Constructor:

Interval(double min,double max) {
        // check for correctly entered intervals
        if(min > max) {
            System.err.println("Interval is backwards!");
            System.exit(0);
        }

        // assign instance variables
        this.min = min;
        this.max = max;
    }
}
```

// Addition method:

```
public Interval addint(Interval B) {
    // Add Interval A to Interval B
    return new Interval(min+B.min, max+B.max);
} // method addint
```

4b) (20 points, all correctness & style. Use documentation for partial credit.)

Finish the code for the following **main** method. You can assume part (a) works correctly, even if you did not finish it. Use 1-D arrays of **Intervals**, referenced by **A** and **B**. Method **main** must compute the sum of the arrays referenced by **A** and **B** and store the result in an another 1-D array, referenced by **C**. Your code must also output each sum of elements in interval notation, e.g., [0.0,2.0].

```
public class problem4 {
   public static void main(String args[]) {
```

```
Interval A[] = new Interval[2];
A[0] = new Interval(0,1);
A[1] = new Interval(1,2);

Interval B[] = new Interval[2];
B[0] = new Interval(-1,1);
B[1] = new Interval(3,4);

Interval C[] = new Interval[2];

for(int i=0;i<=1;i++) {
    C[i]=A[i].addint(B[i]);
    System.out.println("["+C[i].min+","+C[i].max+"]");
}
}</pre>
```

Problem 5 2 points: Bonus problems (optional). Before working on these, be sure to proofread the <u>entire</u> test! (If you answer 8-9 questions correctly: 2 points; 5–8 correctly: 1 point; 0–4 correctly: 0 points. Regrade requests very unlikely to be accepted.)

5a) What does "OOP" stand for (in the context of Java programming)?

object oriented programming

5b) Generally, should your code attempt to catch an *error*? (yes or no)

no!

5c) Which of the following identifiers is *not* a reserved word in Java?

package, implement, extends, interface

implements

5d) What is the Hamming Distance between the DNA sequences AAA and CCC?

3

5e) Name the four nucleotides that make up DNA. You must give the full names.

adenine, cytosine, guanine, thymine

5f) What is a genome?

all the DNA in an organism

5g) What does an amplifier do?

produces an output signal from an input signal changes signal by lowering or raising

5h) What does a sheet pile do?

shores up soil

5i) Who conceived and wrote the majority of Homework 4 for CS100B, Fall 1999?

Debra Goldberg Debra Goldberg

CS100B: Prelim 3 Solutions November 16, 1999 7:30 PM – 9:00 PM

(Print your name)						
Statement of integrity: I did not break the rules of academic integrity on this exam:						
(Signature)						
(Student ID)						
Sections	10	11	12	13	14	15
(circle one)	Mon	Mon	Mon	Tue	Tue	Tue
	1:25	2:30	3:35	10:10	2:30	3:35

Instructions:

- CIRCLE YOUR SECTION! Otherwise, your test goes to Carpenter.
- Answer all questions by yourself! Respect academic integrity.
- This test is closed book no calculators, reference sheets, or any other material allowed.
- Initial or sign each page.
- Show all work and comment code fragments to receive partial credit
- Use the back of each page if you need more space.
- Remember to breathe! Relax, it's only a test.

Points:

1.	(15 points)
2.	(25 points)
3.	(35 points)
4.	(25 points)
Subtotal:	/100 points
5.	(2 possible bonus points)
Total:	

Problem 1 (15 points) Trace the output.

Fill in the output for the following code (5 points each). Note that some portions are provided for you. Show your work by drawing pictures and/or describing your steps for partial credit.

```
public class problem1 {
   public static void main(String args[]) {
      Data0 d0 = new Data0(0);
      Data1 d1 = new Data1(1,2);
      d0.D0 = new Data0(3);
      d1.D0 = new Data1(4,5);
      d1.D0.D0 = new Data0(6);
      System.out.println("1: " + d0.get_val() );
      System.out.println("2: " + d1.get_val() );
      System.out.println("3: " + d1.D0.get_val() );
   } // method main
} // class problem2
class Data0 {
   private int m;
  public Data0 D0;
  Data0(int input) {
     m = input;
   protected int get_val() {
      return m+D0.m;
} // class Data0
class Data1 extends Data0 {
  private int n;
  Data1(int x, int y) {
      super(x);
      n = y;
   protected int get_val() {
      return n+super.get_val();
} // class Data1
```

Output:

- 1: 3
- 2: 7
- 3: 15

Initial or Name:_	
-------------------	--


Problem 2 25 points: Software development and programming. Both parts (a) and (b) are mandatory.

2a) (3 points)

Suppose you need to develop a program that computes perimeter for different kinds of quadrilaterals using objects. From your study of geometry you know the following relationships:


- A trapezoid is a quadrilateral.
- A rectangle is a quadrilateral.
- A square is a rectangle.

Draw a diagram that represents this hierarchy of quadrilaterals. Use the names Quad, Trap, Rect, and Squa to represent the shape names. Also, show how the shapes inherit from the Object class.



2b) (22 points: 22 correctness & style. Use documentation for partial credit.)

You need to develop software that computes the perimeter for each of the three quadrilaterals shown below:



Quadrilaterals with Dimensions (not drawn to scale)

For full credit, your program should:

- Use all given variable, method, and class names.
- Use an object oriented approach.
- Use encapsulation.

// class problem2

• Use inheritance for the classes Quad, Rect, and Squa.

Fill in missing code inside the boxes and blank lines.

```
public class problem2 {
   public static void main(String args[]) {
      // Instantiate objects from Quad, Rect, and Squa classes:
      11
            Constructor for Quad must take all four dimensions as parameters.
      //
            Constructor for Rect must take width and height as parameters.
      11
            Constructor for Squa must take the length of one side as a
      11
            parameter.
      Quad A = \text{new Quad}(1,2,3,4);
      Rect B = new Rect(1,4);
      Squa C = new Squa(1);
      // Output the shapes' perimeters:
      A.print();
      B.print();
      C.print();
   } // method main
```

```
// Quadrilaterals
class Quad {
   // Declare instance variables that store the 4 dimensions of the
   // quadrilateral. Call the dimensions s1, s2, s3, and s4.
   private double s1;
   private double s2;
  private double s3;
   private double s4;
   // Use the constructor to assign the variables s1, s2, s3, and s4.
  public Quad(double s1, double s2, double s3, double s4) {
      this.s1 = s1;
      this.s2 = s2;
      this.s3 = s3;
      this.s4 = s4;
   } // constructor Quad
   // Utility Method called perim: computes perimeter.
   private double perim() {
     return s1+s2+s3+s4;
   } // method perim
   // Service method called print:
   // obtains perimeter from perim and prints value.
   public void print() {
      System.out.println("Perim: "+perim());
   } // method print
```

} // class Quad

```
// Rectangles
// Class Rect for rectangles: must inherit from superclass Quad
```

```
class Rect extends Quad {
   public Rect(double base, double height) {
      super(base, height, base, height);
   } // constructor Rect
} // class Rect
```

```
// Squares
// Class Squa for squares: must inherit from superclass Rect
```

```
class Squa extends Rect {
   public Squa(double side) {
      super(side,side);
   } // constructor Squa
} // class Squa
```

Initial or Name:	

Problem 3 35 points: Programming (35 points correctness & style. 2 points for documentation). Both parts (a) and (b) are mandatory.

Please read this page before proceeding!

The following questions (a) and (b) help you program code that has the following structure:

```
public class problem3 {
   public static void main(String args[]) {
        // body of main
   } // method main
   public static int[] char_counts(String S) {
        // body of char_counts
   } // method char_counts
} // class problem3
```

You need to complete the code for the bodies of methods **char_counts** and **main**. If you get stuck on **char_counts**, you may assume **char_counts** has been correctly programmed so can you finish code for **main**.

Hint: When completed, the code must generate the following output:

abc

===

131

110

220

112

310

102

032

400

Initial or Name:_____

3a) (15 points: 14 for correctness & style, 1 for documentation)

Fill in the code for method char_counts, started below. You may assume that method main calls char_counts from within the body of main. The method must count how many times each character a, b, and c appears in String. If the method detects an illegal character, the method must exit the program with an error message, Wrong input!, printed to the user. Method char_counts returns a 1-D array of integers. This array stores the number of times a, b, and c appear in string S as the first, second, and third elements of the returned array, respectively. Hint: You might wish to use the methods charAt(index i) and length() from the StringBuffer class somewhere in char_counts.

public static int[] char_counts(String S) {

```
// count # of times a, b, and c appear in string S
int ac = 0; // count # of a
int bc = 0; // count # of b
int cc = 0; // count # of c
for(int i=0; i<=S.length()-1; i++) {
   if(S.charAt(i) == 'a')
         ++ac;
      else if(S.charAt(i) == 'b')
         ++bc;
      else if(S.charAt(i) == 'c')
         ++cc;
      else {
         System.err.println("Wrong input!");
         System.exit(0);
      }
}
   int counts[] = {ac,bc,cc};
   return counts;
```

^{} //} method char_counts

Initial or Name:_____

3b) (20 points: 19 for correctness & style, 1 for documentation)

Fill in the code for method main, started below. The initializer list, referenced by A, stores arrays of strings. The following code should call char_counts to find the character count inside each string element of the initializer list. You must use a 3-D array of integers called key to store the returned 1-D array from char_counts. Instantiate sizes for key only as large as necessary in each dimension. Method main must also output each array returned by char_counts, as shown on page 7. You must include blank lines as depicted in the output displayed on page 7.

```
// key stores counts for each character in each string
int[][][] key = new int[4][3][3];

for(int i=0; i<=A.length-1; i++) {
    for(int j=0; j<=A[i].length-1; j++) {
        // get character counts for current string
        key[i][j] = char_counts(A[i][j]);

    for(int k=0; k <= key[i][j].length-1; k++)

        System.out.print(key[i][j][k]);

    System.out.println();
    }

    // Insert blank line between rows of A
    System.out.println();
}</pre>
```

^{} //} method main

Initial or Name:	

Problem 4 (25 points) Programming Dr. Schwartz's dissertation again! Both parts (a) and (b) are mandatory.

Recall that addition between two intervals, $\mathbf{a} = [\underline{a}, \overline{a}]$ and $\mathbf{b} = [\underline{b}, \overline{b}]$, produces $\mathbf{a} + \mathbf{b} = [\underline{a} + \underline{b}, \overline{a} + \overline{b}]$. You must create a program that adds *arrays* of intervals. Each element of each array is a reference to an **Interval** object. Let two 1-D *arrays* of **Intervals**, \mathbf{A} and \mathbf{B} , contain the following references:

- Array A has the elements $A_0 = [0, 1]$ and $A_1 = [1, 2]$.
- Array \mathbf{B} has the elements $\mathbf{B}_0 = [-1, 1]$ and $\mathbf{B}_1 = [3, 4]$.

Your program must compute C = A + B, where "+" implies interval addition between corresponding elements from each array. Thus, $C_i = A_i + B_i$.

This problem requires you to compute the sum of interval arrays A and B, shown above. You need to complete the code in parts (a) and (b). This code has the following structure:

```
class Interval {
    // body of Interval
} // class Interval

public class problem4 {
    public static void main(String args[]) {
        // body of main
    } // method main
} // class problem4
```

Complete the code in parts (a) and (b). Hint: Determine the output the program must generate.

4a) (5 points, all correctness & style. Use documentation for partial credit.)

Finish the code for the following **Interval** class. Provide a constructor to assign **min** and **max** values. Provide a method to perform interval addition. This method must return an **Interval** Use as few programming statements as possible. You can neglect encapsulation.

```
class Interval {
    double min; // minimum value
    double max; // maximum value

// Constructor:

Interval(double min,double max) {
        // check for correctly entered intervals
        if(min > max) {
            System.err.println("Interval is backwards!");
            System.exit(0);
        }

        // assign instance variables
        this.min = min;
        this.max = max;
    }
}
```

// Addition method:

```
public Interval addint(Interval B) {
    // Add Interval A to Interval B
    return new Interval(min+B.min, max+B.max);
} // method addint
```

4b) (20 points, all correctness & style. Use documentation for partial credit.)

Finish the code for the following **main** method. You can assume part (a) works correctly, even if you did not finish it. Use 1-D arrays of **Intervals**, referenced by **A** and **B**. Method **main** must compute the sum of the arrays referenced by **A** and **B** and store the result in an another 1-D array, referenced by **C**. Your code must also output each sum of elements in interval notation, e.g., [0.0,2.0].

```
public class problem4 {
   public static void main(String args[]) {
```

```
Interval A[] = new Interval[2];
A[0] = new Interval(0,1);
A[1] = new Interval(1,2);

Interval B[] = new Interval[2];
B[0] = new Interval(-1,1);
B[1] = new Interval(3,4);

Interval C[] = new Interval[2];

for(int i=0;i<=1;i++) {
    C[i]=A[i].addint(B[i]);
    System.out.println("["+C[i].min+","+C[i].max+"]");
}
}</pre>
```

Problem 5 2 points: Bonus problems (optional). Before working on these, be sure to proofread the <u>entire</u> test! (If you answer 8-9 questions correctly: 2 points; 5–8 correctly: 1 point; 0–4 correctly: 0 points. Regrade requests very unlikely to be accepted.)

5a) What does "OOP" stand for (in the context of Java programming)?

object oriented programming

5b) Generally, should your code attempt to catch an *error*? (yes or no)

no!

5c) Which of the following identifiers is *not* a reserved word in Java?

package, implement, extends, interface

implements

5d) What is the Hamming Distance between the DNA sequences AAA and CCC?

3

5e) Name the four nucleotides that make up DNA. You must give the full names.

adenine, cytosine, guanine, thymine

5f) What is a genome?

all the DNA in an organism

5g) What does an amplifier do?

produces an output signal from an input signal changes signal by lowering or raising

5h) What does a sheet pile do?

shores up soil

5i) Who conceived and wrote the majority of Homework 4 for CS100B, Fall 1999?

Debra Goldberg Debra Goldberg